

## 2013 INFINITI G CONVERTIBLE

Free Your Senses. Transform Your World.

Prepared Exclusively for:

Local Retailer:



## INFINITI G CONVERTIBLE

G37 G37 IPL G CONVERTIBLE CONVERTIBLE CONVERTIBLE SPORT 6MT

Engine				
3.7-liter (3,696cc) 24-valve	V6 engine, aluminum-alloy block and heads	•	•	
3.7-liter (3,696cc) 24-valve	IPL-tuned V6 with IPL engine cover, aluminum-alloy block and heads			
IPL-tuned high-flow dual ex	haust			
VALVETRAIN				
	(DOHC), 4 valves per cylinder with microfinished camshafts. Continuously Variable Valve Timing timizes opening of intake and exhaust valves. Variable Valve Event and Lift (VVEL®) for intake valves ssions and fuel efficiency	•	•	
HORSEPOWER				
325 hp @ 7,000 rpm1		•	•	
343 hp @ 7,400 rpm <sup>1</sup>				-
TORQUE				
267 lb-ft @ 5,200 rpm <sup>1</sup>		•	•	_
273 lb-ft @ 5,200 rpm <sup>1</sup>				
TRANSMISSION				
learning algorithm senses d	peed automatic with Adaptive Shift Control (ASC) and Drive Sport (DS) mode. Driver-adaptive Iriving style and adjusts automatic shifting accordingly. Manual shift mode offers sequentially ts and Downshift Rev Matching (DRM)	•		
Close-ratio 6-speed manua	l with short-throw shifter		•	
DRIVE TYPE				
Rear-wheel drive			-	
N D L I N G				
STEERING	Vehicle-speed-sensitive power steering		_	
	Vehicle-speed-sensitive power steering	•	•	
<b>STEERING</b> Type	14.7:1 Sport-tuned steering gear	•	•	
<b>STEERING</b> Type Turning diameter		0	•	
STEERING Type Turning diameter SUSPENSION	14.7:1 Sport-tuned steering gear 36.1 feet	•	•	
<b>STEERING</b> Type Turning diameter	14.7:1 Sport-tuned steering gear         36.1 feet         Independent double-wishbone with coil springs over Dual Flow Path® shock absorbers, stabilizer bar	•	•	
STEERING Type Turning diameter SUSPENSION	14.7:1 Sport-tuned steering gear 36.1 feet	•	• • •	
STEERING Type Turning diameter SUSPENSION	14.7:1 Sport-tuned steering gear         36.1 feet         Independent double-wishbone with coil springs over Dual Flow Path® shock absorbers, stabilizer bar         IPL-tuned independent double wishbone with coil springs and Dual Flow Path® shock absorbers,	•	•	
STEERING Type Turning diameter SUSPENSION Front	14.7:1 Sport-tuned steering gear         36.1 feet         Independent double-wishbone with coil springs over Dual Flow Path® shock absorbers, stabilizer bar         IPL-tuned independent double wishbone with coil springs and Dual Flow Path® shock absorbers, stabilizer bar	•	• • • •	
STEERING Type Turning diameter SUSPENSION Front Rear	14.7:1 Sport-tuned steering gear         36.1 feet         Independent double-wishbone with coil springs over Dual Flow Path® shock absorbers, stabilizer bar         IPL-tuned independent double wishbone with coil springs and Dual Flow Path® shock absorbers, stabilizer bar         Independent multi-link with coil springs over Dual Flow Path® shock absorbers, stabilizer bar	•	• • • •	
STEERING Type Turning diameter SUSPENSION Front Rear BRAKES	14.7:1 Sport-tuned steering gear         36.1 feet         Independent double-wishbone with coil springs over Dual Flow Path® shock absorbers, stabilizer bar         IPL-tuned independent double wishbone with coil springs and Dual Flow Path® shock absorbers, stabilizer bar         Independent multi-link with coil springs over Dual Flow Path® shock absorbers, stabilizer bar         IPL-tuned independent multi-link with coil springs over Dual Flow Path® shock absorbers, stabilizer bar         IPL-tuned independent multi-link with coil springs and high flow shock absorbers, stabilizer bar	•	• • • •	
STEERING Type Turning diameter SUSPENSION Front Rear	14.7:1 Sport-tuned steering gear         36.1 feet         Independent double-wishbone with coil springs over Dual Flow Path® shock absorbers, stabilizer bar         IPL-tuned independent double wishbone with coil springs and Dual Flow Path® shock absorbers, stabilizer bar         Independent multi-link with coil springs over Dual Flow Path® shock absorbers, stabilizer bar         IPL-tuned independent multi-link with coil springs and high flow shock absorbers, stabilizer bar         19L-tuned independent multi-link with coil springs and high flow shock absorbers, stabilizer bar         13.0 x 1.3-inch ventilated discs/13.0 x 0.6-inch ventilated discs; 4-wheel, 4-channel ABS	•	• • • • • • • • • • • • • • • • • • • •	
STEERING Type Turning diameter SUSPENSION Front Rear BRAKES	14.7:1 Sport-tuned steering gear         36.1 feet         Independent double-wishbone with coil springs over Dual Flow Path® shock absorbers, stabilizer bar         IPL-tuned independent double wishbone with coil springs and Dual Flow Path® shock absorbers, stabilizer bar         Independent multi-link with coil springs over Dual Flow Path® shock absorbers, stabilizer bar         IPL-tuned independent multi-link with coil springs over Dual Flow Path® shock absorbers, stabilizer bar         IPL-tuned independent multi-link with coil springs and high flow shock absorbers, stabilizer bar	•	• • • • • • • • • • • • • • • • • • • •	
STEERING Type Turning diameter SUSPENSION Front Rear BRAKES	14.7:1 Sport-tuned steering gear         36.1 feet         Independent double-wishbone with coil springs over Dual Flow Path® shock absorbers, stabilizer bar         IPL-tuned independent double wishbone with coil springs and Dual Flow Path® shock absorbers, stabilizer bar         Independent multi-link with coil springs over Dual Flow Path® shock absorbers, stabilizer bar         IPL-tuned independent multi-link with coil springs over Dual Flow Path® shock absorbers, stabilizer bar         IPL-tuned independent multi-link with coil springs and high flow shock absorbers, stabilizer bar         13.0 x 1.3-inch ventilated discs/13.0 x 0.6-inch ventilated discs; 4-wheel, 4-channel ABS         Aluminum 4-piston opposed front calipers with 14.0 x 1.3-inch ventilated discs/2-piston opposed	•	• • • • • • • • • • • • • • • • • • • •	
STEERING Type Turning diameter SUSPENSION Front Rear BRAKES Front/Rear	14.7:1 Sport-tuned steering gear         36.1 feet         Independent double-wishbone with coil springs over Dual Flow Path® shock absorbers, stabilizer bar         IPL-tuned independent double wishbone with coil springs and Dual Flow Path® shock absorbers, stabilizer bar         Independent multi-link with coil springs over Dual Flow Path® shock absorbers, stabilizer bar         IPL-tuned independent multi-link with coil springs over Dual Flow Path® shock absorbers, stabilizer bar         IPL-tuned independent multi-link with coil springs and high flow shock absorbers, stabilizer bar         13.0 x 1.3-inch ventilated discs/13.0 x 0.6-inch ventilated discs; 4-wheel, 4-channel ABS         Aluminum 4-piston opposed front calipers with 14.0 x 1.3-inch ventilated discs/2-piston opposed	•	• • • • • • • • • • • • • • • • • • • •	
STEERING Type Turning diameter SUSPENSION Front Rear BRAKES Front/Rear WHEELS AND TIRES	14.7:1 Sport-tuned steering gear         36.1 feet         Independent double-wishbone with coil springs over Dual Flow Path® shock absorbers, stabilizer bar         IPL-tuned independent double wishbone with coil springs and Dual Flow Path® shock absorbers, stabilizer bar         Independent multi-link with coil springs over Dual Flow Path® shock absorbers, stabilizer bar         IPL-tuned independent multi-link with coil springs over Dual Flow Path® shock absorbers, stabilizer bar         IPL-tuned independent multi-link with coil springs and high flow shock absorbers, stabilizer bar         13.0 x 1.3-inch ventilated discs/13.0 x 0.6-inch ventilated discs; 4-wheel, 4-channel ABS         Aluminum 4-piston opposed front calipers with 14.0 x 1.3-inch ventilated discs/2-piston opposed rear calipers with 13.8 x 0.8-inch ventilated discs; 4-wheel, 4-channel ABS         18 x 8.0-inch, 10-spoke aluminum-alloy wheels with 225/50R18 (front), 245/45R18 (rear) all-season	•	• • • • • • • • • • • • • • • • • • • •	
STEERING Type Turning diameter SUSPENSION Front Rear BRAKES Front/Rear WHEELS AND TIRES Standard	14.7:1 Sport-tuned steering gear         36.1 feet         Independent double-wishbone with coil springs over Dual Flow Path® shock absorbers, stabilizer bar         IPL-tuned independent double wishbone with coil springs and Dual Flow Path® shock absorbers, stabilizer bar         Independent multi-link with coil springs over Dual Flow Path® shock absorbers, stabilizer bar         Independent multi-link with coil springs over Dual Flow Path® shock absorbers, stabilizer bar         IPL-tuned independent multi-link with coil springs and high flow shock absorbers, stabilizer bar         13.0 x 1.3-inch ventilated discs/13.0 x 0.6-inch ventilated discs; 4-wheel, 4-channel ABS         Aluminum 4-piston opposed front calipers with 14.0 x 1.3-inch ventilated discs/2-piston opposed rear calipers with 13.8 x 0.8-inch ventilated discs; 4-wheel, 4-channel ABS         18 x 8.0-inch, 10-spoke aluminum-alloy wheels with 225/50R18 (front), 245/45R18 (rear) all-season performance tires         19 x 8.5-inch, split V-spoke aluminum-alloy wheels with 225/45R19 summer performance tires	• • • • •	•	
STEERING Type Turning diameter SUSPENSION Front Rear BRAKES Front/Rear WHEELS AND TIRES Standard Sport	<ul> <li>14.7:1 Sport-tuned steering gear</li> <li>36.1 feet</li> <li>Independent double-wishbone with coil springs over Dual Flow Path® shock absorbers, stabilizer bar</li> <li>IPL-tuned independent double wishbone with coil springs and Dual Flow Path® shock absorbers, stabilizer bar</li> <li>Independent multi-link with coil springs over Dual Flow Path® shock absorbers, stabilizer bar</li> <li>IPL-tuned independent multi-link with coil springs and high flow shock absorbers, stabilizer bar</li> <li>IPL-tuned independent multi-link with coil springs and high flow shock absorbers, stabilizer bar</li> <li>13.0 x 1.3-inch ventilated discs/13.0 x 0.6-inch ventilated discs; 4-wheel, 4-channel ABS</li> <li>Aluminum 4-piston opposed front calipers with 14.0 x 1.3-inch ventilated discs/2-piston opposed rear calipers with 13.8 x 0.8-inch ventilated discs; 4-wheel, 4-channel ABS</li> <li>18 x 8.0-inch, 10-spoke aluminum-alloy wheels with 225/50R18 (front), 245/45R18 (rear) all-season performance tires</li> <li>19 x 8.5-inch, split V-spoke aluminum-alloy wheels with 225/40R19 summer performance tires (rear)</li> <li>19 x 8.5-inch, graphite-finish IPL split 7-spoke lightweight aluminum-alloy wheels with 225/45R19 summer performance tires (rear)</li> </ul>	• • • • •	•	



#### EXTERIOR

ERIOR			
FEATURES			
3-piece power retractable hardtop	•	•	•
Hardtop power opening via driver's side door handle touchpad	•	•	•
High Intensity Discharge (HID) bi-functional xenon headlights	•	•	•
Automatic on/off headlights	•	•	•
Front fog lights	•	•	•
LED rear brake lights and center high-mounted stoplight (CHMSL)	•	•	•
Aluminum hood with gas struts to hold hood open	•	•	•
Sport front fascia	0	•	
IPL aerodynamics with front fascia and side sills			•
Remote power-opening of windows using Infiniti Intelligent Key; closing via key in exterior door lock	•	•	•
Dual heated power-folding outside mirrors	•	•	•
Speed-sensing flat-blade variable intermittent front windshield wipers	•	•	•
Rear window defroster with indicator light and timer	•	•	•
Dual chrome exhaust finishers	•	•	
Unique IPL emblem			•
IPL larger diameter dual chrome exhaust finishers			•

#### ΙNΤ

FEATURES			
Infiniti Intelligent Key with Illuminated Push Button Ignition	•	•	•
Adaptive Climate Control System	•	•	•
Rear-seat heater ducts under front seats	•	•	•
Power windows with illuminated switches and front-window one-touch auto-up/down and auto-reverse feature; rear-window one-touch auto-down (holding up two front window switches raises all windows)	•	•	•
Power door locks with automatic locking feature	•	•	•
Retained accessory power for windows	•	•	•
Illuminated entry system with delayed fade-out	•	•	•
Front sun visors with illuminated vanity mirrors	•	•	•
Dual overhead front map lights	•	•	•
Front seatback map pockets	•	•	
Dual front cup holders and door bottle holders	•	•	•
Front center console armrest storage compartment with 12-volt power outlet	•	•	•
Battery saver helps prevent accidental discharging if electrical accessories are left on	•	•	•
Front and rear carpeted floor mats	•	•	
Front carpeted floor mats with IPL logo and rear carpeted floor mats			•
Seating and Trim			
Leather-appointed seating	•	•	•
Red-stitched front seats with embroidered IPL logo			•
8-way power driver's seat with adjustable lumbar support	•		
10-way power driver's seat, including 2-way power lumbar support	0		•
12-way power driver's sport seat with manual thigh extension, power torso and thigh support adjustment; 8-way power front-passenger's sport seat		•	Informa
•			Informa



	SEATING AND TRIM (CONTINUED)			
	8-way power front-passenger's seat	•		
	Dual occupant memory system for driver's seat, steering wheel and outside mirrors, linked to	0	•	•
	individual Intelligent Keys Driver's seat, steering wheel and outside mirror	0	•	
	position synchronization Heated front seats			
_		•	•	
	Climate-controlled front seats with cooling function (deletes front seatback map pockets)	0		
-	Silk Obi aluminum interior trim (not available with Wheat interior)	•	•	
	Leather-wrapped 3-spoke steering wheel and shift knob with aluminum accent	•	•	
	Leather-wrapped 3-spoke steering wheel with red stitching; leather shift knob with aluminum accent			
	Aluminum doorsill kick plates with Infiniti logo	•	•	
	Aluminum pedals and footrest	0	•	
	Audio System			
	6-speaker audio system with AM/FM/CD with MP3	•		
	playback capability, Radio Data System (RDS) and speed-sensitive volume control			
	Bose® 13-speaker Open Air Sound System, including Bose® Personal® front seat speakers, featuring noise adaptive technology	o	•	
	USB connection port for iPod <sup>®</sup> interface and other compatible devices <sup>2</sup>	•	•	
	Multimedia playback of DVD or digital file from a USB flash drive on 7-inch WVGA color display <sup>2</sup>	0	•	
	SiriusXM Satellite Radio <sup>3</sup>	•	•	
	Steering wheel-mounted audio controls	•	•	
_	Dual in-glass diversity antennas	•	•	
	INSTRUMENTATION AND Driver Controls			
	Fine Vision electroluminescent gauges	•	•	
	Tilt and telescopic steering column synchronizes gauge cluster with column for improved vision	•		
	Power tilt and telescopic steering column	0	•	
	synchronizes gauge cluster with column for improved vision			
	Solid-magnesium paddle shifters	0	-	
	Bluetooth <sup>®</sup> Hands-free Phone System <sup>4</sup>	•	•	
	Multi-function trip computer with fuel range and outside temperature display	•	•	
	Infiniti Controller with color display for audio, fuel economy, maintenance, and comfort and convenience features	•	•	
	7-inch color vehicle-information display	•		
	Infiniti Hard Drive Navigation System with 7-inch WVGA color touch-screen display, Lane Guidance and 3-D building graphics <sup>5</sup>	0	•	
	Infiniti Voice Recognition for audio, information and navigation systems <sup>6</sup>	0	•	
	NavTraffic with Real-Time Traffic information <sup>3</sup>	o	•	
	NavWeather with Real-Time Weather and 3-day forecast <sup>3</sup>	o	•	
	Zagat Survey <sup>®</sup> Restaurant Guide	0	•	
	RearView Monitor <sup>7</sup>	•	•	
	Rear Sonar System <sup>8</sup>	0	•	
	Auto-dimming inside mirror with HomeLink® Universal Transceiver	•	•	
	ded ©ruise control with steering wheel-mounted switches			

TIONS	G37 CONVERTIBLE	G37 CONVERTIBLE SPORT 6MT	IPL G CONVERTIBLE	D
Premium Package	o	•	•	
Bose <sup>®</sup> 13-speaker Open Air Sound System, including Bose <sup>®</sup> Personal <sup>®</sup> front seat speakers, featuring noise adaptive technology				
Climate-controlled front seats with cooling feature (deletes front seatback map pockets)				
Dual occupant memory system for driver's seat, steering wheel and outside mirrors, linked to individual Intelligent Keys				
2-way power lumbar support for driver's seat	-			
Power tilt and telescopic steering column	-			
Rear Sonar System <sup>8</sup>				
NAVIGATION PACKAGE (Requires Premium Package.)	o	•	•	
Infiniti Hard Drive Navigation System with touch- screen, Lane Guidance and 3-D building graphics <sup>5</sup>				
NavTraffic with Real-Time Traffic information <sup>3</sup>	-			
NavWeather with Real-Time Weather and 3-day forecast <sup>3</sup>	-			
Zagat Survey <sup>®</sup> Restaurant Guide				
Multimedia playback of DVD or digital file from a USB flash drive on 7-inch WVGA color display <sup>2</sup>				
Infiniti Voice Recognition for audio, navigation, and vehicle-information systems <sup>6</sup>	-			
<b>SPORT PACKAGE</b> (Requires Premium and Navigation Packages. Not available with Performance Tire and Wheel Package.)	o			
19 x 8.5-inch, split V-spoke aluminum-alloy wheels with 225/45R19 summer performance tires (front), 19 x 9.0-inch aluminum-alloy wheels with 245/40R19 summer performance tires (rear)				
Sport brakes with 4-piston opposed front calipers with 14-inch rotors and 2-piston opposed rear calipers with 13.8-inch rotors				
Sport-tuned steering	_			
Sport front fascia	-			
Solid-magnesium paddle shifters	-			
Aluminum pedals and footrest				
<b>TECHNOLOGY PACKAGE</b> (Requires Premium, Navigation, Interior Accents, and either Sport or Performance Tire and Wheel Packages.)	o			
Intelligent Cruise Control <sup>9</sup>				
Brake Assist with Preview Braking <sup>10</sup>				
Advanced Climate Control System (ACCS) with Plasmacluster <sup>™</sup> air purifier and Grape Polyphenol Filter <sup>11</sup>				
Rain-sensing, variable intermittent front windshield wipers				
Front-seat Pre-Crash Seat Belts	-			
INTERIOR ACCENTS PACKAGE (Requires Premium Package. Required with Wheat Interior. Not available with Stone Interior.)	o			Thi
Maple interior accents on center console, instrument panel and doors				sul Nis as
PERFORMANCE TIRE AND WHEEL PACKAGE (Requires Premium and Navigation Packages. Not available with Sport Package.)	0			Arr eq de vai acc
19 x 8.5-inch, split V-spoke aluminum-alloy wheels with 225/45R19 summer performance tires (front) and 19 x 9.0-inch, aluminum-alloy wheels with				an ava Inf
245/40R19 summer performance tires (rear)		6		

~		_	_	 _	_	 _	_	 _	_	

#### ) IMENSIONS AND FIGURES

EXTERIOR			
Overall length (inches)	183.3	184.0	185.3
Overall width (inches)	72.9	72.9	72.9
Overall height (inches)	55.1	55.1	55.1
Wheelbase (inches)	112.2	112.2	112.2
Track width (inches)—front	60.8	60.8	60.8
Track width (inches)—rear	62.8	62.8	62.6
Coefficient of drag	0.30	0.31	0.31
INTERIOR			
Headroom — top up (inches)—front	39.4	39.4	39.4
Headroom — top up (inches)—rear	34.5	34.5	34.5
Legroom (inches)—front	43.9	43.9	43.9
Legroom (inches)—rear	27.2	27.2	27.2
Shoulder room (inches)—front	53.7	53.7	53.7
Shoulder room (inches)—rear	45.8	45.8	45.8
Hip room (inches)—front	53.4	53.4	53.4
Hip room (inches)—2nd row	41.7	41.7	41.7
WEIGHT AND CAPACITY			
Passenger volume (cubic feet)	78.4	78.4	78.4
Cargo volume — top up (cubic feet)	10.3	10.3	10.3
Cargo volume — top down (cubic feet)	1.99	1.99	1.99
Curb weight (lbs)	4,083	4,149	4,189
Weight distribution (percent)—front/rear	52/48	51/49	51/49
Fuel capacity (gallons)—Premium fuel recommended	20.0	20.0	20.0
EPA Estimated Fuel Economy (mpg) <sup>12</sup> (city/highway)	17/25	16/24	17/25

• Standard • Available

This specification sheet is intended for general descriptive and informational purposes only. It is subject to change and does not constitute an offer, representation or warranty (express or implied) by Nissan North America, Inc. Interested parties should confirm the accuracy of any information in this brochure as it relates to a vehicle directly with Infiniti before relying on it to make a purchase decision. Nissan North America, Inc. reserves the right to make changes, at any time, without prior notice, in prices, colors, materials, equipment, specifications, and models and to discontinue models or equipment. Due to continuous product development and other pre- and post-production factors, actual vehicle, materials and specifications may vary from this brochure. Some vehicles shown with optional equipment. See the actual vehicle for complete accuracy. Availability and delivery times for particular models or equipment may vary. Specifications, options and accessories may differ in Hawaii, U.S. territories and other countries. For additional information on availability, options or accessories, see your Infiniti retailer or contact Nissan North America, Inc.

Infiniti has taken care to ensure that the color swatches presented here are the closest possible representations Information Profractual vehicle colors. Swatches may vary slightly due to the printing process and whether viewed in daylight, Aluorescent or incandescent light. Please see the actual colors at your local Infiniti retailer.

#### **EXTERIOR COLORS**



MOONLIGHT WHITE (QAA)

LIQUID PLATINUM (K23)



PACIFIC SKY (RAF)



(A54)

GRAPHITE SHADOW (KAD)



MALBEC BLACK (GAC)



LAPIS BLUE (RAW)



BLACK OBSIDIAN (KH3)

#### INTERIOR UPHOLSTERY/TRIM



STONE LEATHER/ SILK OBI ALUMINUM



GRAPHITE LEATHER/ SILK OBI ALUMINUM



WHEAT LEATHER/ MAPLE ACCENTS



GRAPHITE LEATHER/ MAPLE ACCENTS



MONACO RED LEATHER/ SILK OBI ALUMINUM (IPL only)

## **COLOR** REFINED TO TRANSFORM CHARACTER.

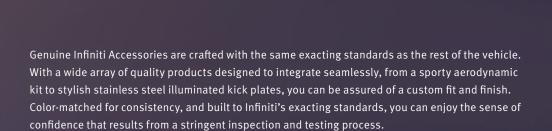
#### Beyond being visually appealing, Infiniti color is designed to create energy and elicit emotion.

Creating hues that change in response to light and angle, offering a new, intriguing look every time a vehicle is seen to create a more lasting allure. Or matching exterior and interior colors to reflect the distinctive energy and mood of the seasons. These are just two ways Infiniti designs color to evoke feeling, express character, and shape the emotional essence of a vehicle.

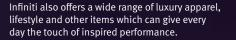


# ACCESSORIES





InfinitiUSA.com/accessories

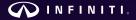


InfinitiLifestyle.com



Nella tumbler >







< Interior accent lighting < Stainless steel illuminated

< Premium carpeted floor mats < All-season floor mats

< Splash guards (4-piece set) < Rear wind deflector



Aerodynamic kit (3-piece), 19-inch 9-spoke aluminum-alloy wheels, midnight black grille, rear wind deflector

Also available: Infiniti valve stem caps Vehicle cover cable lock R-Spec<sup>™</sup> high-friction brake pads<sup>14</sup> License plate frames Console tray Seat belt extender Air bag anti-theft bolts Emergency road kit First-aid kit

• Genuine Infiniti Accessories are covered by a 4-year/60,000-mile limited warranty when installed at the time of new vehicle purchase<sup>13</sup> • Finance Genuine Infiniti Accessories when you finance your vehicle • Custom-fit, custom-designed and durability-tested to meet Infiniti standards

#### Safety



Infiniti Safety Shield<sup>®</sup> is our comprehensive approach to safety. It includes rigorous crash testing, over 50 standard safety features on every vehicle and available advanced safety technologies. Infiniti Safety Shield<sup>®</sup> is designed and developed into every vehicle we build to help protect you and your passengers.

Infiniti Advanced Air Bag System (AABS)<sup>15</sup> Infiniti Advanced Air Bag System (AABS) includes dual-stage front supplemental air bags with seat belt sensors and an occupant-classification sensor. Air bag inflation rate is adjusted depending on crash severity and seat belt usage. If the front-passenger's seat is empty, a sensor will deactivate the front-passenger air bag.

**Front Seat-mounted Side-impact Supplemental Air Bags**<sup>15</sup> These air bags are placed in the front seat side bolsters so they can move with the seat to help maintain optimal positioning.

**Door-mounted Curtain Side-impact Supplemental Air Bags**<sup>15</sup> Tied into the side-impact sensors, these air bags help give front seat occupants enhanced head protection in the case of a side impact.

**Electronic Brake force Distribution (EBD)** To help optimize braking performance for a variety of vehicle loads, EBD adjusts the amount of brake force applied to the front and rear wheels for improved braking performance, reduced front-end "dive" during braking and more even brake wear. Infiniti's Electronic Brake force Distribution (EBD) system detects vehicle-load conditions, such as passengers and luggage, and distributes additional brake pressure to the rear brakes as needed.

**4-wheel Anti-lock Braking System (ABS)** The large, 4-wheel ventilated disc brakes include a 4-wheel, 4-channel Anti-lock Braking System (ABS) to help the driver maintain steering control while braking.

**Brake Assist (BA)** In emergency braking situations, some drivers may not brake hard enough, soon enough. Brake Assist monitors how you apply the brakes, and sensing emergency braking, works with the standard ABS system to apply maximum brake pressure for potentially shorter stops.

**Traction Control System (TCS)** To help enhance grip when accelerating, the Infiniti G's Traction Control System senses wheelspin and automatically reduces engine output and/or brakes the spinning wheel to help improve traction.

Vehicle Dynamic Control (VDC)<sup>16</sup> Acting in tandem with the Traction Control System, VDC compares actual vehicle cornering performance to the driver's input, adjusting engine power and/or applying appropriate brake pressure to individual wheels to help correct oversteer or understeer, helping keep the vehicle on the steered path.

**Snug** Kids<sup>®</sup> The first venture of its kind, Snug Kids is our online guide to selecting and correctly installing a child restraint seat for your Infiniti automobile. Our safety engineers evaluated numerous child restraint seats, installing them in every Infiniti car and SUV. Visit InfinitiUSA.com/snugkids to view or download the results.

#### Additional Safety Features:

- Pop-up Roll Bars
- Front-seat Active Head Restraints (AHR)
- 3-point front seat belts with pretensioners and load limiters, driver's seat Emergency Locking Retractor (ELR) and passenger's seat ELR and Automatic Locking Retractor (ALR)
- Second-row 3-point seat belts with ELR and ALR
- Zone Body construction with reinforced passenger compartment and front and rear crumple zones
- Tire Pressure Monitoring System (TPMS) provides specific information for each tire and low pressure warning<sup>17</sup>
- LED taillights. Lighting faster than conventional taillights, they help give drivers behind you a quicker indication of your braking
- Remote keyless entry system with selective unlocking of driver's door or all doors
- Emergency inside trunk release
- Slide-away brake pedal assembly
- Infiniti Vehicle Immobilizer System embeds an encoded transponder chip into the Infiniti Intelligent Key. The engine control computer will not allow the engine to start without the correct key and transponder
- Vehicle Security System sounds alarm if intrusion is detected
- Infiniti Intelligent Key emergency backup keyport to start vehicle if keyfob battery is depleted

<sup>1</sup> Estimated figures. Real numbers may vary. <sup>2</sup> Always give your full attention to driving. Avoid operating your iPod<sup>®</sup> in such a way that you can be distracted during vehicle operation. See retailers for details. iPod<sup>®</sup> is a registered trademark of Apple, Inc. All rights reserved. iPod not included. <sup>3</sup> Required SiriusXM Satellite Radio, NavTraffic and NavWeather subscriptions sold separately and are continuous until you call SiriusXM to cancel. Installation costs, one-time activation fee, other fees and taxes will apply. NavTraffic available in select markets. Satellite Radio U.S. service and NavWeather service available only to those 18 or older in the 48 contiguous states and D.C. fees and programming subject to change. Subscriptions governed by Customer Agreement available at siriusxm.com. ©2012 Sirius XM Radio Inc. Sirius, XM and all related marks and logos are trademarks of Sirius XM Radio Inc. <sup>4</sup> Availability of specific features is dependent upon the phone's Bluetooth<sup>®</sup> support. Please refer to your phone owner's manual for details. Bluetooth word mark and logos are owned by Bluetooth SIG, Inc., and any use of such marks by Infinit is under license. <sup>5</sup> Never program while driving, GPS mapping may not be detailed in all areas or reflect current road regulations. <sup>6</sup> Voice recognition disabled when top is down. <sup>7</sup> Parking aid/convenience feature. Cannot completely eliminate blind spots. May not detect every object and dees not warn of moving objects. Always check surroundings before moving vehicle. Not a substitute for proper backing procedures. Always check surroundings before backing up. <sup>8</sup> The Rear Sonar System is a convenience, but not a collision avoidance system or warning device. Designed to use limited braking, Failure to apply the brakes could result in an accident. <sup>10</sup> Brake Assist with Preview Braking is only an aid to assist the driver and is not a collision avoidance system or warning device. Suppresses uppleasant interior odors, stops the inflow of external odors and helps keep th

Plasmacluster is a trademark of Sharp Corporation. Bose is a registered trademark of the Bose Corporation. Bluetooth is a registered trademark of the Bluetooth SIG, Inc. Zagat Survey is a registered trademark of Zagat Survey, LLC Ltd. Always wear your seat belt, and please don't drink and drive. ©2012 INFINITI. Reorder #13504i (5/12, 58, 475, CG)